

Annual Report 2015 (Jan. – Dec.)

March 29, 2016
Japan CRO
Association

JCROA 2015

Total Number of Members: 30 companies

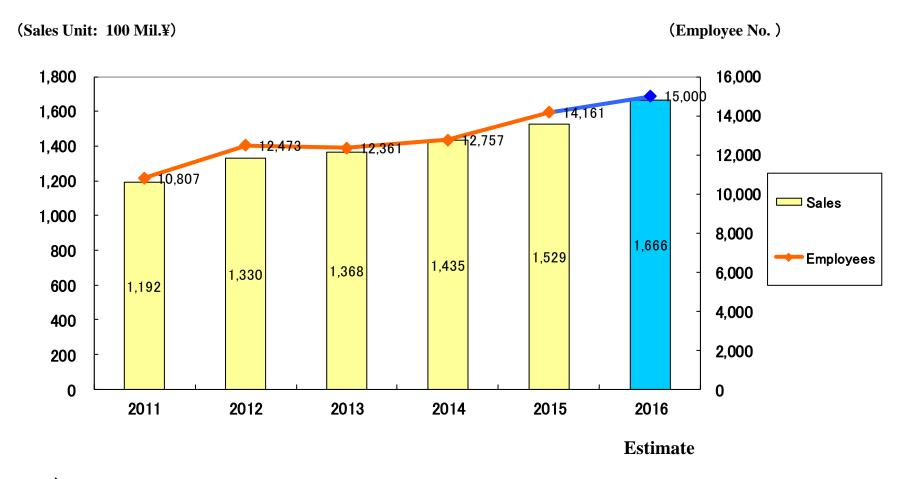
Regular Member: 17 companies

Supporting Member: 13 companies

(Note)

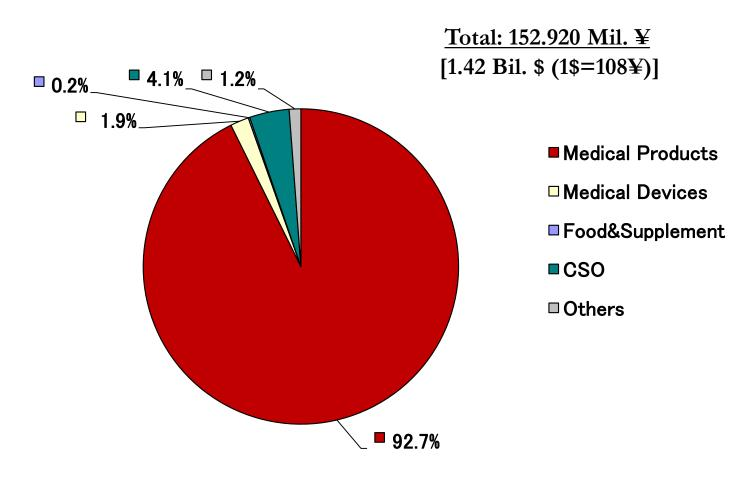
- * The business results are calculated in business areas such as 1) Pharmaceutical Development, 2) Medical Devices Development, 3) Food & Nutrition-Supplement Development 4) Pre-Clinical, and 5) Others (including SMO/CRC) from 26 companies in 2015, excluding 4 supporting member in this report.
- * The estimated figures are calculated on the basis of approximate figures from average values of valid responses.

Sales and Employees 2011-2015



Note) Count and estimate data of 26 companies in 2011, 25 in 2012, 24 in 2013, 23 in 2014 and 26 2015 and 2016.

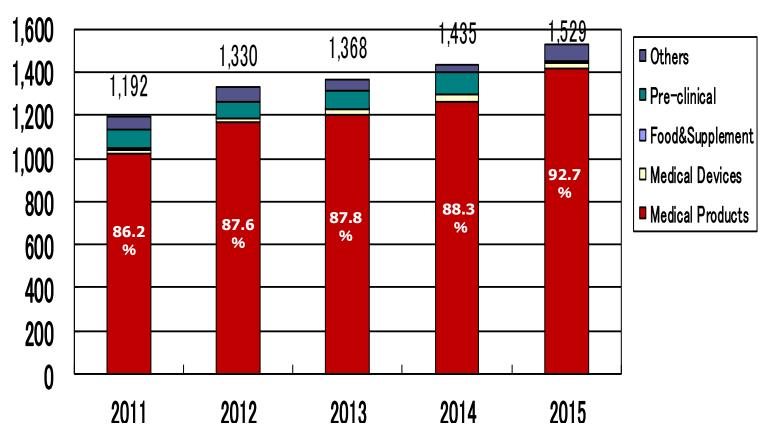
2015 Sales by Business Fields



100.1% in sum

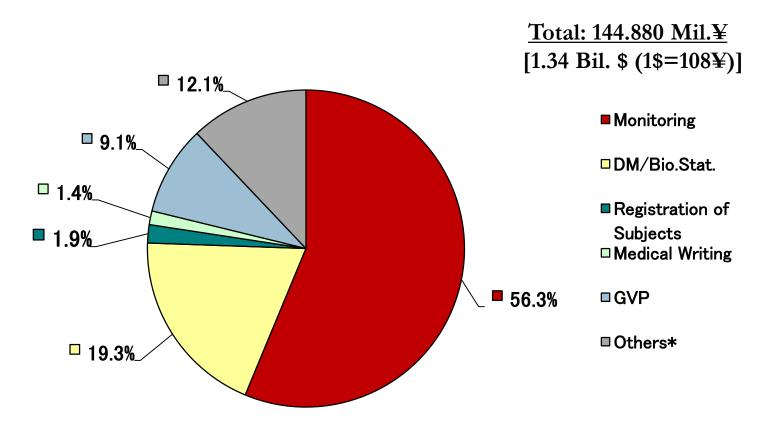
Sales by Business fields 2011-2015

(Sales Unit: 100 Mil.¥)



Sales volume of Pre-clinical was included in others 2015.

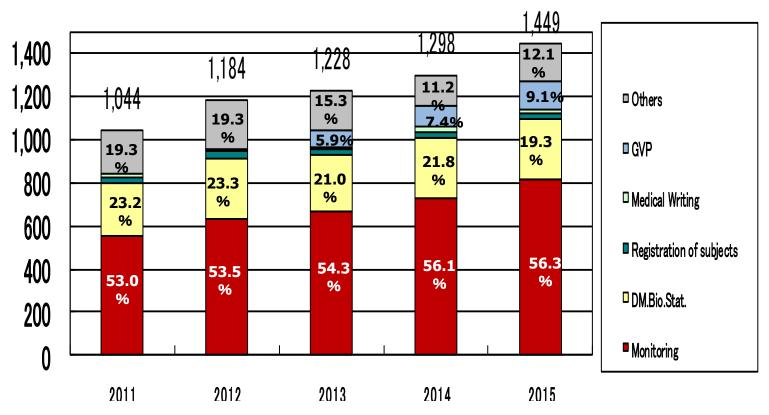
2015 Medical Products/Devices/Food & Nutrition-Supplement Sales by Business Services



^{*}Business activities relating to GVP were newly categorized from others since 2013.

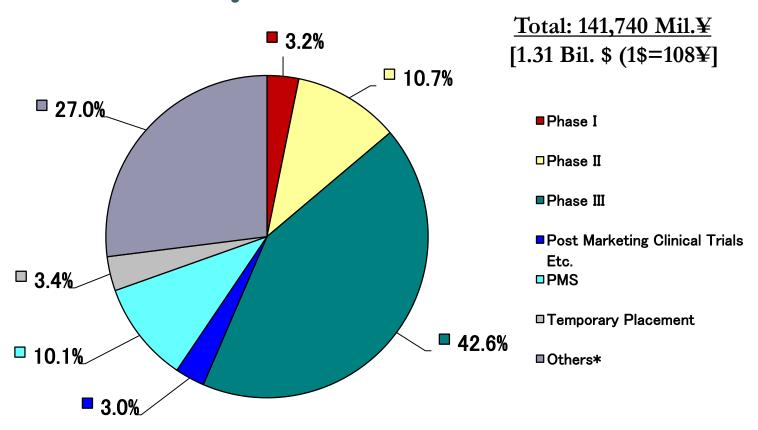
Medical Products/Devices/Food & Nutrition-Supplement Sales by Clinical Services 2011-2015

(Sales Unit: 100 Mil.¥)



^{*}Business activities relating to GVP were newly categorized from others since 2013.

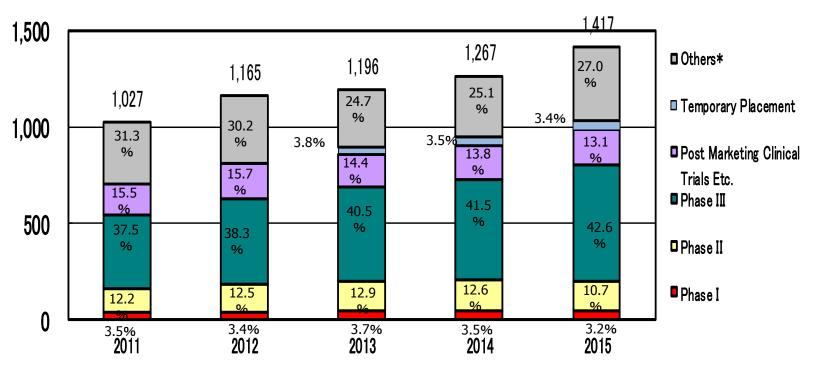
2015 Medical Products Sales by Clinical Phases



^{*}Refer to slide No. 10 regarding other services.

Medical Products Sales by Clinical Phases 2011-2015

(Sales Unit: 100 Mil.¥)



^{*}Temporary placement was newly categorized out of others since 2013.

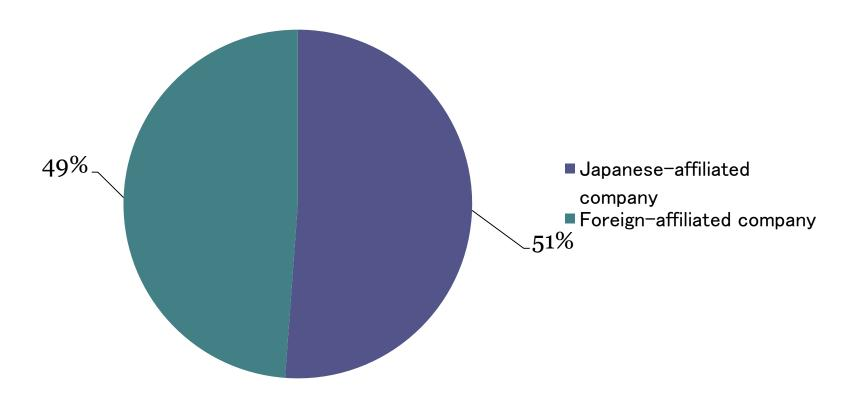
Other services Conducted in relation to Medical Products

(No. represent the number of CRO conducting those business services.)

Business services	No.	Business services	No.
Audit(including self-check)	15	BE studies	8
Academic clinical research	13	IT support-system building, excluding EDC	7
Consultation	13	Re-examination documents preparation	7
Education & training	13	Recruiting clinical study subjects, site- selection	7
Randomization	12	Clinical Trial In-Country Care-taker	7
Project management	10	MF application, generics application	5
SOP preparation	9	Transportation and storage of IMP	4
Academic papers writing	9	Holding research conference	4
Translation	8	Establishing analytical methods, validation	2

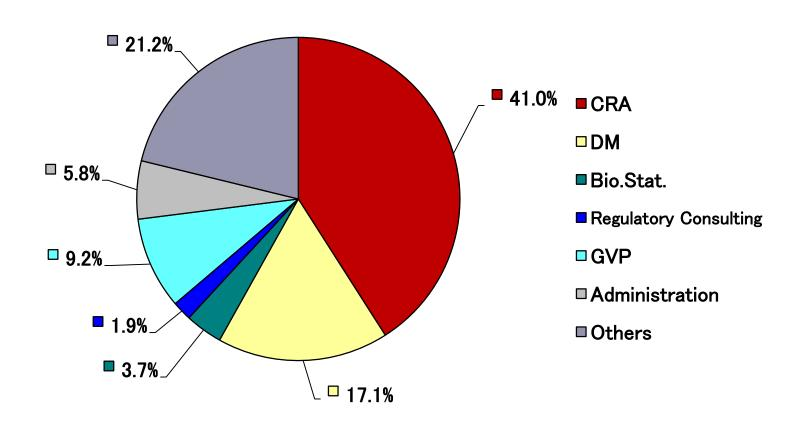
Also include clinical laboratory testing, regeneration medicine, image analysis and epidemiological study, etc.

Ratio of total sales volume by client groups

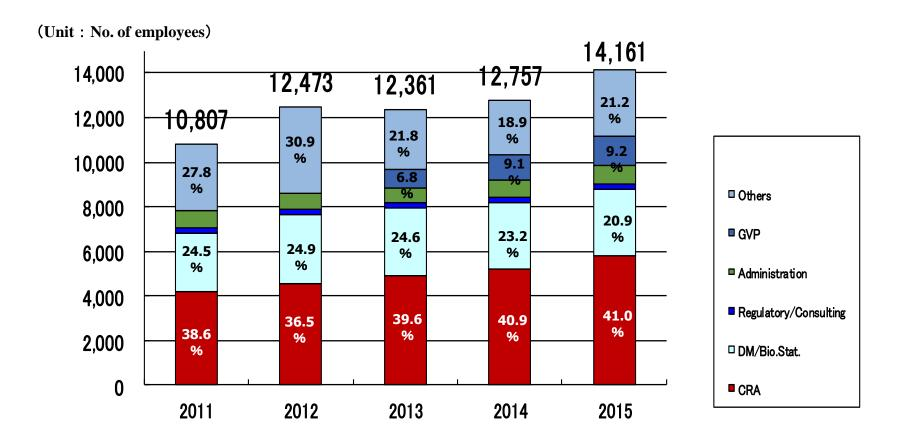


2015 Employees by Business Services

Total No. of employees: 14,161



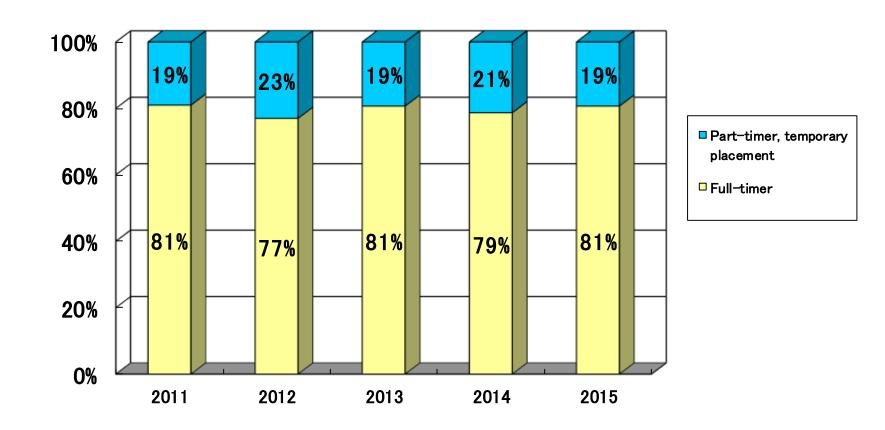
Employees by Business Services 2011-2015



^{*}Business activities relating to GVP were newly categorized from others since 2013.

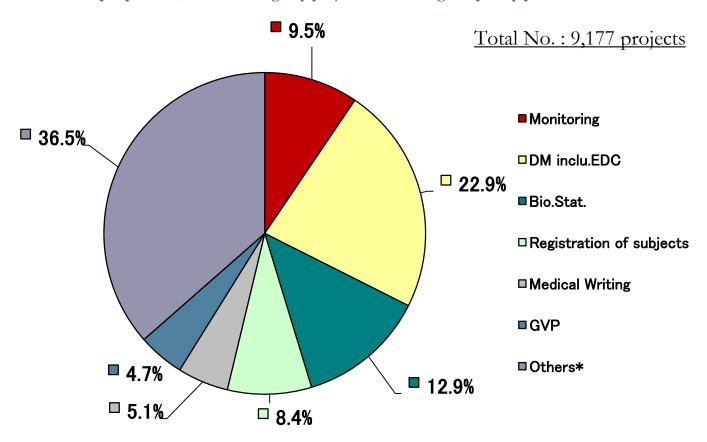
Employees by Business Services 2011-2015

2015 Total No. of employees:14,161



2015 Medical Products/Devices/Food & Nutrition-Supplement Outsourced Projects by Business Services

★1 Project =1 service per protocol, not including any projects associating temporary placement

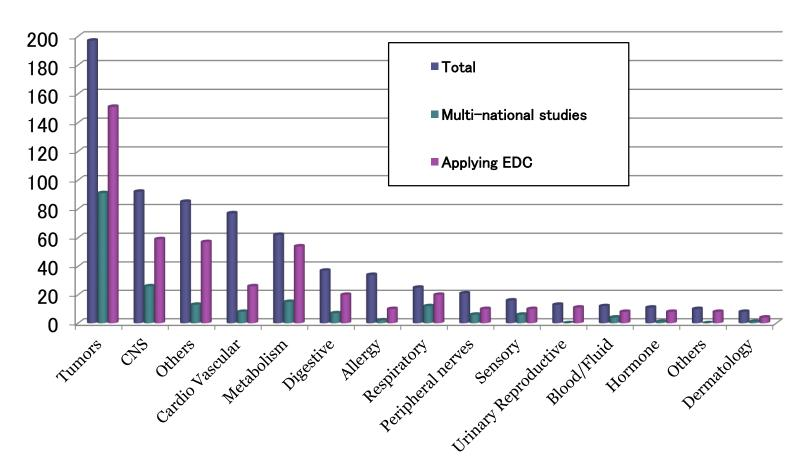


^{*}Others: Academic clinical researches, audit, consultation, education and training, IT supportsystem building, translation, BE studies, Randomization, clinical laboratory testing. etc.

2015 Monitoring Projects* by Therapeutic Area

- Only valid responded projects, 706, are categorized out of total monitoring projects .
- * Multi-National Studies: Studies conducted in multi countries simultaneously with the same protocol.

(Units: No. of projects)



2015 Monitoring Projects* by Clinical Phases

Note: Only valid responded projects, 705, are categorized out of total monitoring projects.

