

Annual Report 2014 (Jan. – Dec.)

March 05, 2015
Japan CRO
Association

JCROA 2014

Total Number of Members: 28 companies

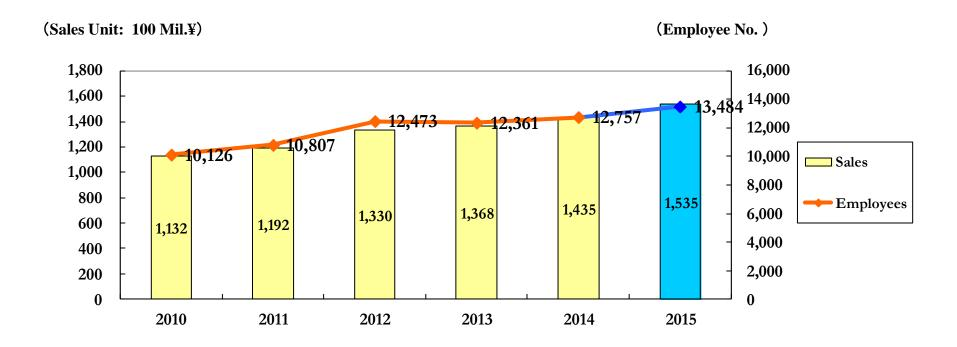
Regular Member: 17 companies

Supporting Member: 11 companies

(Note)

- * The business results are calculated in business areas such as 1) Pharmaceutical Development, 2) Medical Devices Development, 3) Food & Nutrition-Supplement Development 4) Pre- Clinical, and 5) Others (including SMO/CRC) from 23 companies in 2014, excluding 1 regular member and 4 supporting member in this report.
- * The estimated figures are calculated on the basis of approximate figures from average values of valid responses.

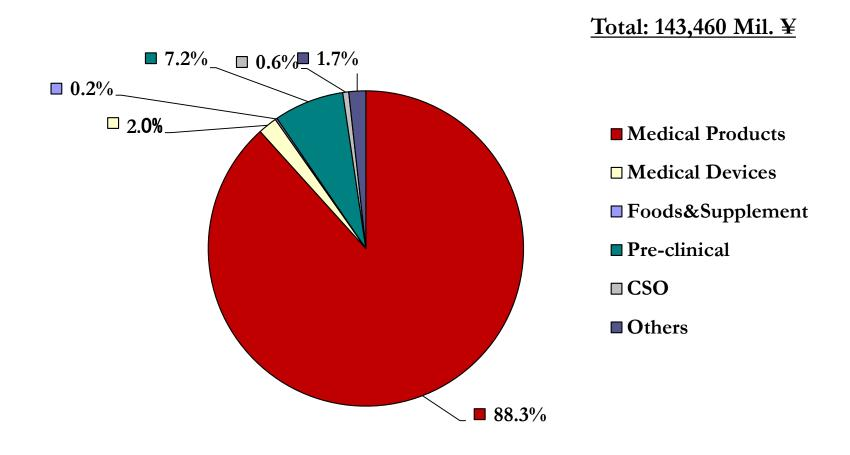
Sales and Employees 2010-2014



Estimate

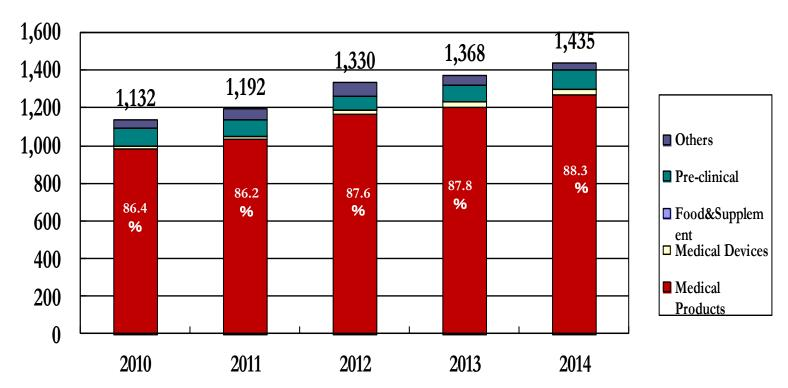
Note) Count and estimate data of 26 companies in 2010 and 2011, 25 in 2012, 24 in 2013, 23 in 2014 and 2015

2014 Sales by Business Fields

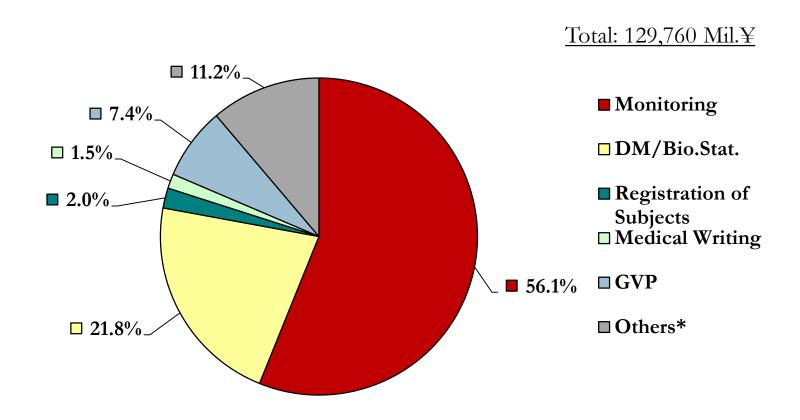


Sales by Business fields 2010-2014

(Sales Unit: 100 Mil.¥)



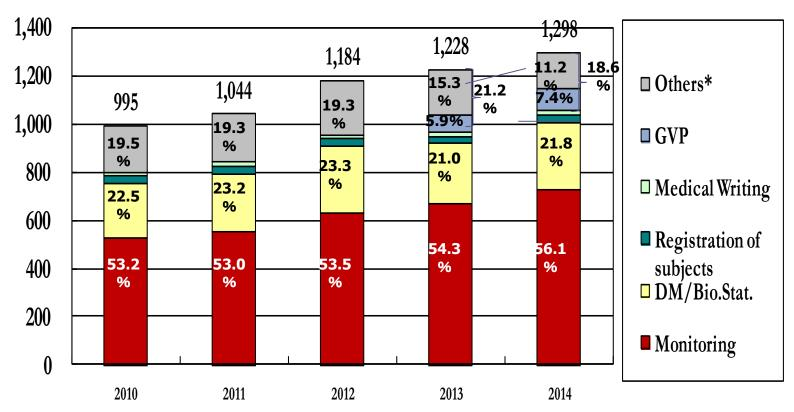
2014 Medical Products/Devices/Food & Nutrition-Supplement Sales by Business Services



^{*}Business activities relating to GVP were newly categorized from others since 2013.

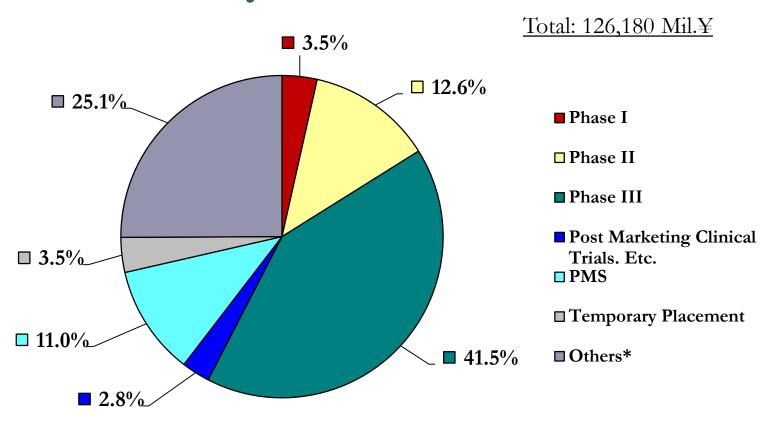
Medical Products/Devices/Food & Nutrition-Supplement Sales by Clinical Services 2010-2014

(Sales Unit: 100 Mil.¥)



^{*}Business activities relating to GVP were newly categorized from others since 2013.

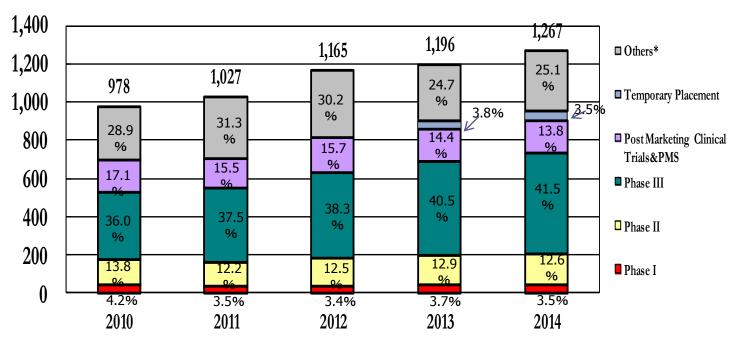
2014 Medical Products Sales by Clinical Phases



^{*}Refer to slide No. 9 regarding other services.

Medical Products Sales by Clinical Phases 2010-2014

(Sales Unit: 100 Mil.¥)



^{*}Temporary placement was newly categorized out of others since 2013.

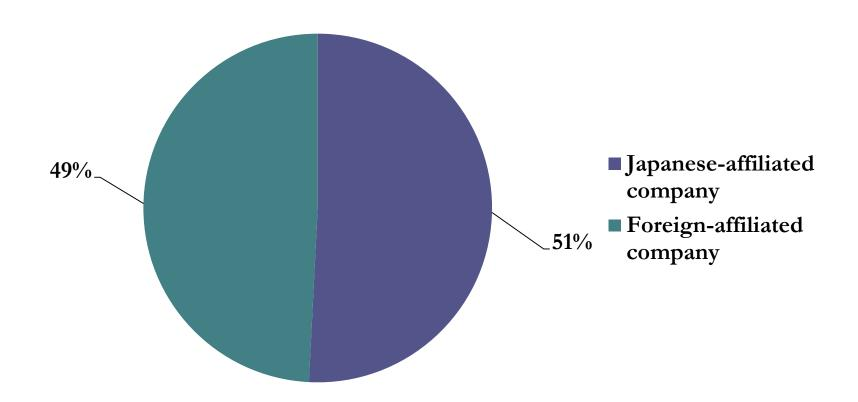
Other services Conducted in relation to Medical Products

(No. represent the number of CRO conducting those business services.)

Business services	No	Business services	No
Academic clinical research	13	SOP preparation	8
Audit(including self-check)	13	Academic papers writing	7
Consultation	12	Re-examination documents preparation	6
Education & training	10	MF application, generics application	6
IT support-system building, excluding EDC	10	Transportation and storage of IMP	6
Translation	10	Holding research conference	5
Project management	9	Establishing analytical methods, validation	5
BE studies	9	Recruiting clinical study subjects, site- selection	5
Randomization	9	Clinical Trial In-Country Care-taker	5

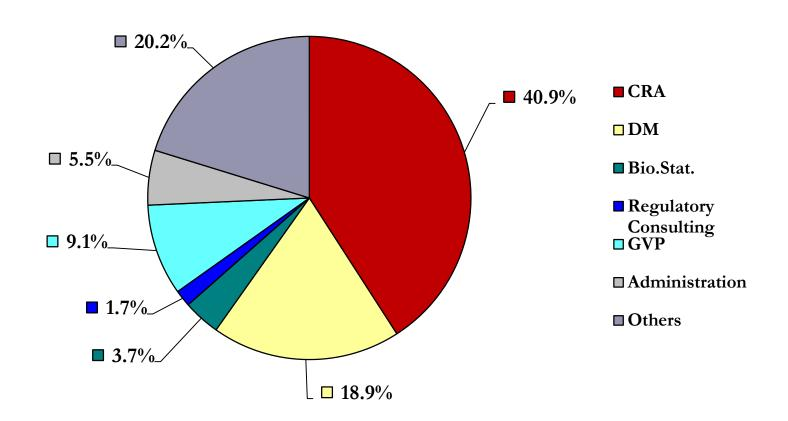
Also include Clinical laboratory testing, image analysis and epidemiological study, etc.

Ratio of total sales volume by client groups



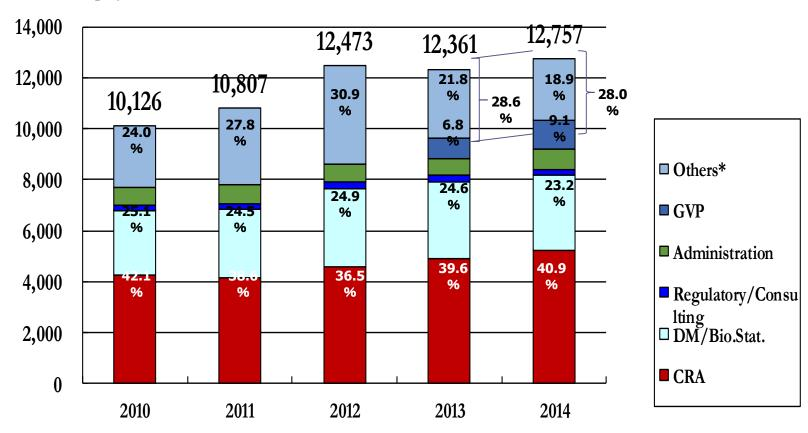
2014 Employees by Business Services

Total No. of employees: 12,757



Employees by Business Services 2010-2014

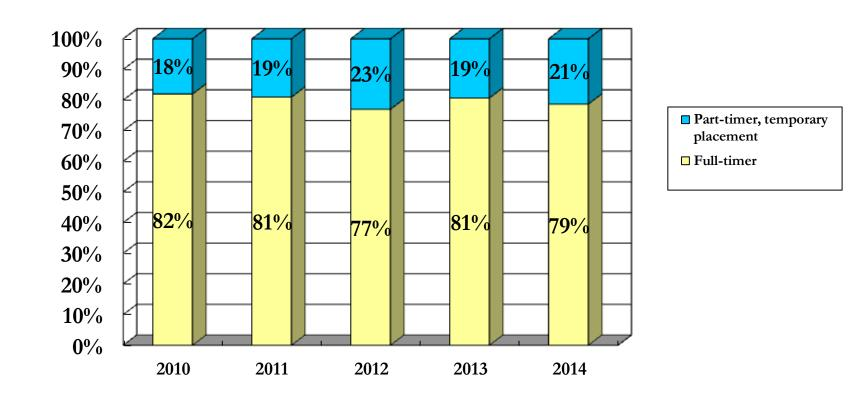
(Unit: No. of employees)



^{*}Business activities relating to GVP were newly categorized from others since 2013.

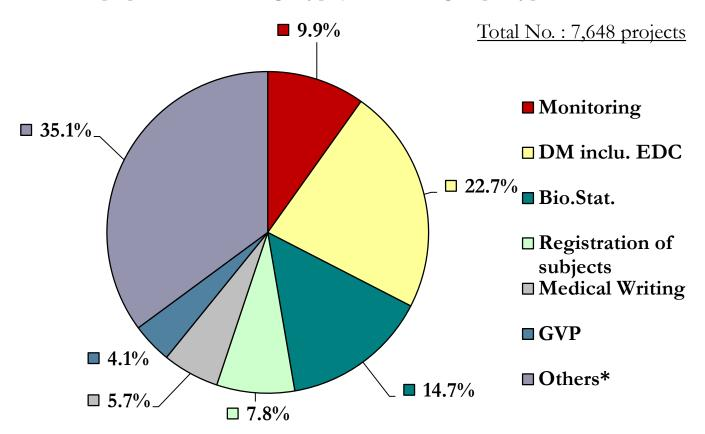
Employees by Business Services 2010-2014

2014 Total No. of employees:12,757



2014 Medical Products/Devices/Food & Nutrition-Supplement Outsourced Projects by Business Services

★1 Project =1 service per protocol, not including any projects associating temporary placement

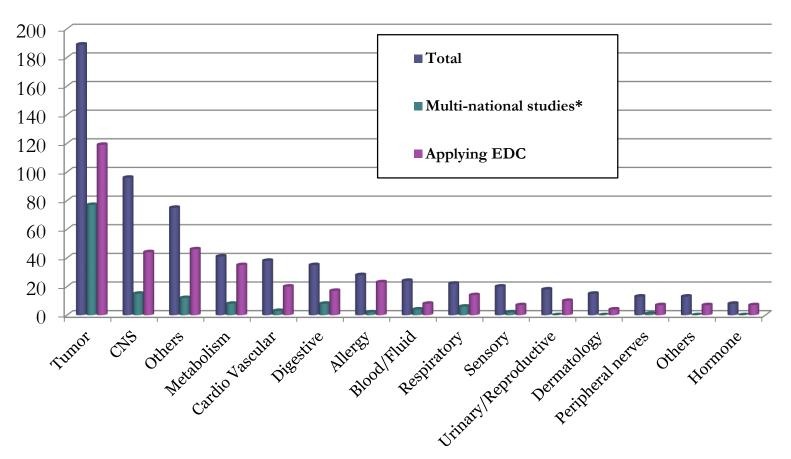


^{*}Others: Academic clinical researches, audit, consultation, education and training, IT supportsystem building, translation, BE studies, Randomization, clinical laboratory testing. etc.

2014 Monitoring Projects* by Therapeutic Area

- Only valid responded projects, 635, are categorized out of total monitoring projects .
- * Multi-National Studies: Studies conducted in multi countries simultaneously with the same protocol.

(Units: No. of projects)



2014 Monitoring Projects* by Clinical Phases

Note: Only valid responded projects, 635, are categorized out of total monitoring projects.

